Honeywell Home Radiator Valves and Thermostats



T100-Series

Radiator thermostats

AutomatikCentret

Strandvejen 42 • Saksild • 8300 Odder 86 62 63 64 • <u>www.automatikcentret.dk</u> info@automatikcentret.dk

APPLICATION

A Radiator Thermostat is installed onto a Thermostatic Radiator Valve Body (TRV body). The combination of both, the Thermostatic Radiator Valve (TRV), controls the room temperature by adjusting the flow of hot water through a radiator.

TRVs are installed in water-based heating systems on the supply or, less commonly on the return connection of radiators.

Honeywell Home radiator thermostats with Honeywell Home (HW) M30 x 1.5 connection are suitable for all TRV body and radiator inserts with M30 x 1.5 connection and 11.5 mm closing dimension.

FEATURES

For T100M-F


- With internal liquid-filled sensing element
- Red economy button for optimal setting

For T100R/RS

- Remote variants
- Liquid-filled sensing element
- T100R with additional immersion pocket for sensor
- Replacement of T100R thermostat can be carried out without draining the system
- T100RS is installed with rapid-response sensor directly immersed in the heating medium
- T100R1004 and T100R1012 with contact sensor and strap length of 3 m

SPECIFICATIONS

Thermostat connection:	M30 x 1.5
Max. flow temperature:	120 °C (248 °F)
Max. operating pressure:	10 bar (145 psi)
Max. differential pressure:	1.2 bar (17.4 psi)
Time constant:	10 s (T100R)
	5 s (T100RS)
Capillary tube length:	2 m
Setpoint range:	see table setpoint and
	temperature range
Temperature range:	see table setpoint and
	temperature range
Closing dimension:	11.5 mm



DESIGN

The radiator thermostat consists of:

- External liquid-filled sensor with capillary tube
 - T100R with additional immersion pocket for sensor
 - T100RS with screw-in sensor
 - T1000R10.. with contact sensor
- Handwheel with lid and socket
- T100M-F with red economy button
- T100M-F with internal liquid-filled sensing element
- Connection nut standard (T100M-F and T100R))

MATERIALS

- Handwheel socket and lid made of plastic, white to RAL9016
- Socket made of black plastic (T100R/RS)
- Socket made of white plastic to RAL9016 (T100M-F)
- Economy button made of red plastic (T100M-F)
- Immersion pocket made of nickel-plated brass (T100R/ RS)
- Support cage and spindle assembly made of plastic
- Connection nut made of nickel-plated brass

FUNCTION

For T100M-F

Radiator thermostats of this type control the TRV body. The air passing around the sensor of the radiator thermostat causes the sensor to expand when the temperature rises. The expanding sensor closes the TRV accordingly. When the room temperature changes the TRV opens or closes proportionally. Only the amount of water required to maintain the room temperature set on the radiator thermostat is allowed to flow through the valve.

For T100R/RS

Thermostats of this type reliably control the temperature in a hot water generator according to the setting and without external energy source. The sensor expands or contracts according to the temperature and the movement of the sensor in turn opens or closes the aperture in the valve body through which water flows to the hot water generator.

DIMENSIONS

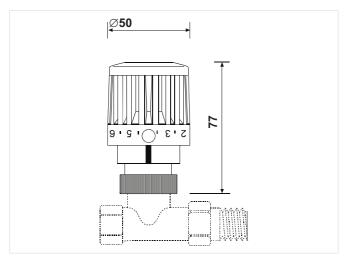


Fig. 1 T100M-F

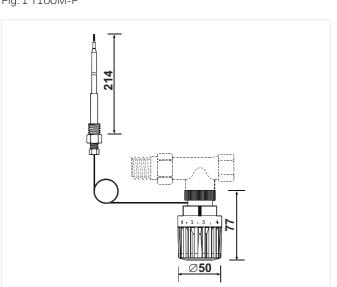


Fig. 2 T100RS

All dimensions in mm unless stated otherwise.

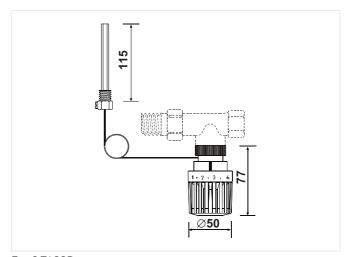


Fig. 3 T100R

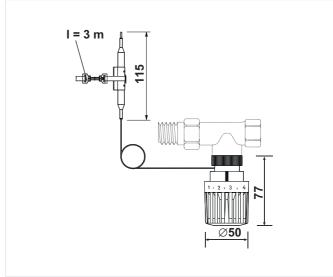


Fig. 4 T100R1004/1012

ORDERING INFORMATION

Туре	Temperature °C (°F)									
	10 (50)	13 (55)	17 (63)	20 (68)	23 (73)	27 (81)	30 (86)	33 (91)	37 (99)	40 (104)
T100R-AA	0	1	2	3	4	5	6	7	8	9
T100R-AA0H	0	1	2	3	4	5	6	7	8	9
T100R-AB							0	1	2	3
T100RS-DA	0	1	2	3	4	5	6	7	8	9
T100RS-DB							0	1	2	3
T100R1004	0	1	2	3	4	5	6	7	8	9
T100R1012							0	1	2	3

Type	Temperature °C (°F)								
	43 (109)	47 (117)	50 (122)	53 (127)	57 (135)	60 (140)	63 (145)	67 (153)	70 (158)
T100R-AA	10	11	12						
T100R-AA0H	10	11	12						
T100R-AB	4	5	6	7	8	9	10	11	12
T100RS-DA	10	11	12						
T100RS-DB	4	5	6	7	8	9	10	11	12
T100R1004	10	11	12						
T100R1012	4	5	6	7	8	9	10	11	12

INSTALLATION EXAMPLES

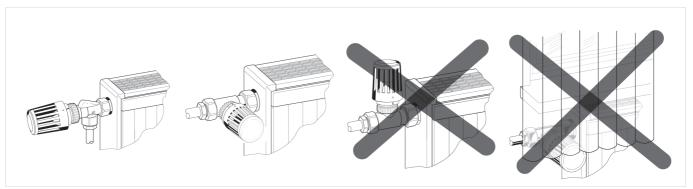


Fig. 5 Correct and false installation positions for radiator thermostats with internal sensor

PLEASE NOTE:

- To avoid stone deposit and corrosion the composition of the medium should conform with VDI-Guideline 2035
- Additives have to be suitable for EPDM sealings
- System has to be flushed thoroughly before initial operation with all valves fully open
- Any complaints or costs resulting from non-compliance with above rules will not be accepted by Honeywell Home
- Please contact us if you should have any special requirements or needs

ACCESSORIES

	Description	1	Dimension	Part No.					
	TA1010DA	DA - Adapter from Danfoss							
		Snap connection RA to M30 x 1.5		TA1010DA01					
n	TA1010HZ	HZ - Adapter							
		HZ-Adapter from M28 x 1.5 with 9.5 mm closing dimension to M30 x 1.5 with 11.5 mm closing dimension		TA1010HZ01					
	VA8210A	Special tool for assembly of radiator thermost	ats						
C .60				VA8210A001					
	TA1000A	Decoring for connection nut							
		white (RAL9016) 10 pair, 20 pieces		TA1000A001					
		chrome 10 pair, 20 pieces		TA1000A002					
	TA6900A	Theft - protection ring							
name B		white (RAL9016)		TA6900A001					

For more information

homecomfort.resideo.com/europe



Ademco 1 GmbH Hardhofweg 40 74821 MOSBACH GERMANY

Phone: +49 6261 810 Fax: +49 6261 81309 Manufactured for and on behalf of the Pittway Sàrl, La Pièce 4, 1180 Rolle, Switzerland by its Authorised Representative Ademco 1 GmbH ENOH-2026GE25 R0520

Subject to change

© 2020 Pittway Sàrl. All rights reserved.
This document contains proprietary information of Pittway Sàrl and its affiliated companies and is protected by copyright and other international laws. Reproduction or improper use without specific written authorisation of Pittway Sàrl is strictly forbidden. The Honeywell Home trademark is used under license from Honeywell International Inc.

