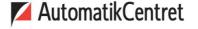
resideo



Strandvejen 42 • Saksild • 8300 Odder 86 62 63 64 • <u>www.automatikcentret.dk</u> info@automatikcentret.dk



Braukmann BA295S-LF

Backflow Preventer

Compact construction with threaded connectors

APPLICATION

Backflow preventers of this type are suitable for the protection of drinking water systems against back pressure, backflow and back syphonage.

They can be used for residential buildings, industrial and commercial purposes within the scope of their specification. Fluids up to and including liquid category 4 to EN 1717 are protected.

APPROVALS

- DVGW in progress
- NF in progress
- WRAS in progress
- KIWA in progress
- BELGAQUA in progress
- VR in progress

SPECIAL FEATURES

- Optimal protection of the drinking water supply system
- Integrated inlet strainer
- Inlet check valve and discharge valve are combined in one cartridge
- Lead-free material
- Low maintenance effort cartridge insert and valve insert are completely replaceable
- Optimized design prevents water stagnation in normal operation
- Compact construction
- Easy access to all internal components
- Low pressure loss and high flow rate
- REACH and RoHSconform
- ACS certified
- All materials are KTW approved
- Approved by TÜV LGA for low noise, Group 1 without limitation

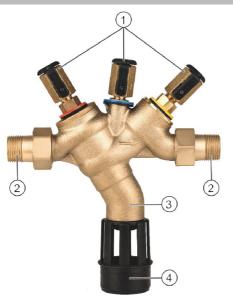


TECHNICAL DATA

Media				
Medium:	Drinking water			
Connections/Sizes				
Connection size:	1/2" - 2"			
Discharge pipe connection:	DN50 for connection sizes $^{1}/_{2}$ " - $1^{1}/_{4}$ " DN70 for connection sizes $1^{1}/_{2}$ " - 2 "			
Pressure values				
Inlet pressure:	1.5 bar - 10.0 bar			
Operating temperatures				
Max. operating temperature	65 °C			
medium:	(WRAS 60 °C)			
Specifications				
Installation position:	Horizontal with discharge valve downwards			

CONSTRUCTION

Overview



	Components	Materials				
1	Three ball valves for the connection of a differential pressure gauge	Lead-free brass				
2	Connection fittings	Lead-free brass				
3	Housing	Lead-free brass				
4	Discharge connection	High-quality synthetic material				
	Not depicted components:					
	Integral strainer, mesh size approx. 200 µm	Stainless steel				
	Valve cartridge with integral check valve and discharge valve	High-grade synthetic material				
	Outlet check valve	High-grade synthetic material				
	Sealing elements	Elastomer materials suitable for drinking water				

METHOD OF OPERATION

BA type backflow preventers are divided into three pressure zones. The pressure in zone 1 is higher than in zone 2, which in turn is higher than in zone 3. A discharge valve is connected to zone 2 which opens at the latest when the differential pressure between zones 1 and 2 drops to 0.14 bar. The water from zone 2 discharges to atmosphere, both check valves close and therefore separate zone 2 from zone 1 and 3. In this way the danger of back pressure or back syphonage into the supply network is prevented. The pipework connection is interrupted and the drinking water network is protected.

TRANSPORTATION AND STORAGE

Keep parts in their original packaging and unpack them shortly before use.

The following parameters apply during transportation and storage:

Parameter	Value
Environment:	clean, dry and dust free
Min. ambient temperature:	5 °C
Max. ambient temperature:	55 °C
Min. ambient relative humidity:	25 % *
Max. ambient relative humidity:	85 % *

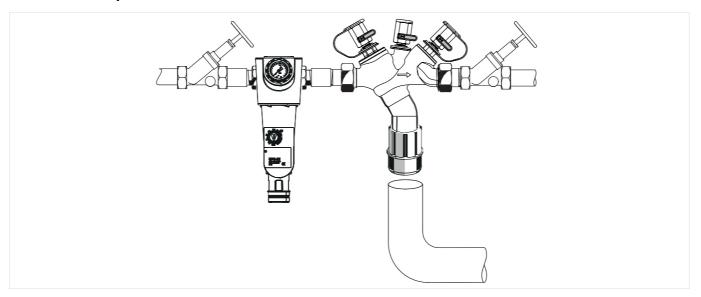
^{*}non condensing

INSTALLATION GUIDELINES

Setup requirements

- Install shut-off valves before and after backflow preventer
- Install in horizontal pipework with the discharge valve downwards
- Ensure good access
 - Simplifies maintenance and inspection
- If a fine filter is not installed in the drinking water system, the installation of a filter with a mesh width of 100 μ m is recommended in front of the backflow preventer
- In case of inlet-pressure fluctuations or a inlet pressure over 10 bar, we recommend to install a pressure reducing valve upstream of the backflow preventer
- Do not install in places where flooding can occur
- The installation environment should be protected against frost and ventilated well
- Install discharge pipework which has adequate capacity
- In order to avoid flooding, it is recommended to arrange a permanent, professionally dimensioned wastewater connection
- These armatures need to be maintained regularly

Installation Example



TECHNICAL CHARACTERISTICS

Pressure drop characteristics

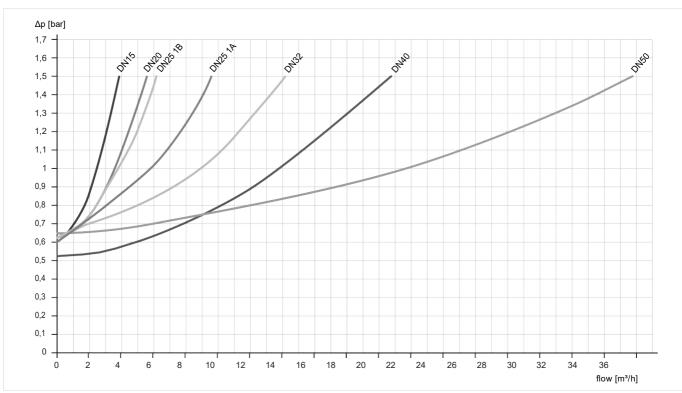
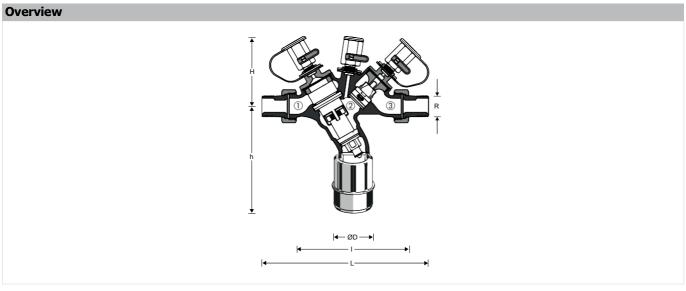


Fig. 1 Pressure drop within the valve in dependency of the flow rate and the used connection size

DIMENSIONS



Parameter					Values			
Connection size:	R	1/2"	3/4"	1", B-version	1", A-version	11/4"	11/2"	2"
Nominal size:	DN	50	50	50	50	50	70	70
k _{vs} -value:	m³/h	2.4	3.5	3.5	5.8	8.5	13.5	21.0
Weight:	kg	1.6	1.8	2.1	2.8	3.3	5.9	7.2
Dimensions:	L	195	208	225	247	272	322	348
	I	135	140	146	168	180	226	231
	Н	88	88	88	103	103	126	126
	h	143	143	143	174	174	217	217

Note: All dimensions in mm unless stated otherwise.

ORDERING INFORMATION

The following tables contain all the information you need to make an order of an item of your choice. When ordering, please always state the type, the ordering or the part number.

Options

The backflow preventer is available in the following sizes: $^1/_2$ ", $^3/_4$ ", 1 ", $^1/_4$ " $^1/_2$ " and 2 ".

- standard
- not available

		BA295SLFA	BA295S-1LFB
Connection type: Standard version acc. EN 12729 with threader connections $^{1}/_{2}$ " - 2"	Standard version acc. EN 12729 with threaded connections $^{1}/_{2}$ " - 2"	•	-
	Special version with threaded connections 1"	-	•

Note: ... = space holder for connection size

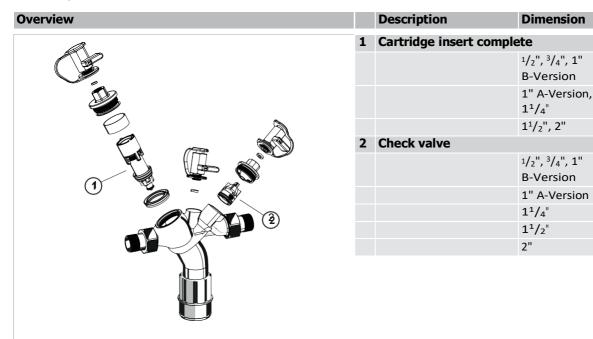
Note: Ordering number example for 1" and type LFA valve: BA295S-1LFA

Accessories

	Description	n	Dimension	Part No.
	TKA295	Test kit Analogue pressure measuring device with different and accessories, ideal for inspection and mainter BA.		
				TKA295
		3 Shut-off valve		
			1/2"	2192900
			3/4"	2193100
			1"	2193200
			1 1/4"	2193300
			1 1/2"	2193400
			2"	2193500

Spare Parts

Backflow preventer BA295S



For more information

homecomfort.resideo.com/europe

Ademco 1 GmbH

Hardhofweg 40

74821 Mosbach Phone: +49 1801 466 388

info.de@resideo.com

homecomfort.resideo.com



Part No.

0904141

0904142

0904143

0904144

0904145

0904146

0904147 0904148