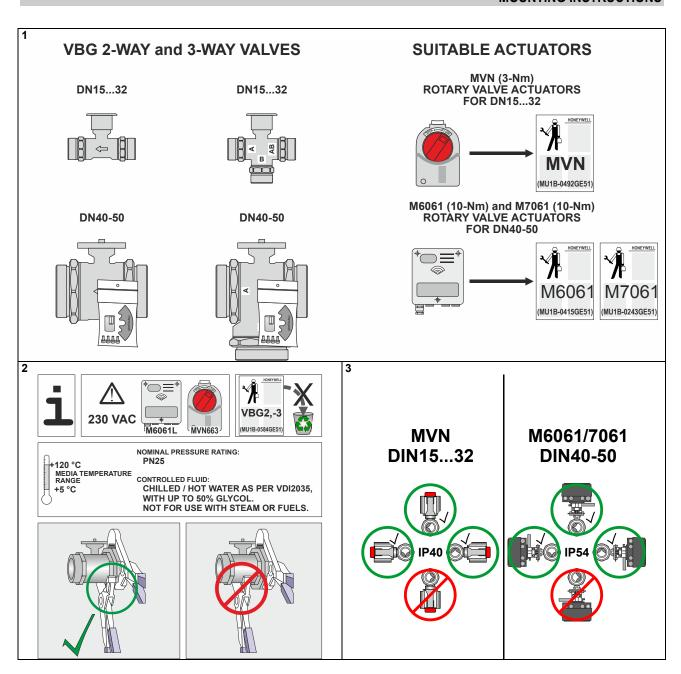
86 62 63 64 • www.automatikcentret.dk info@automatikcentret.dk

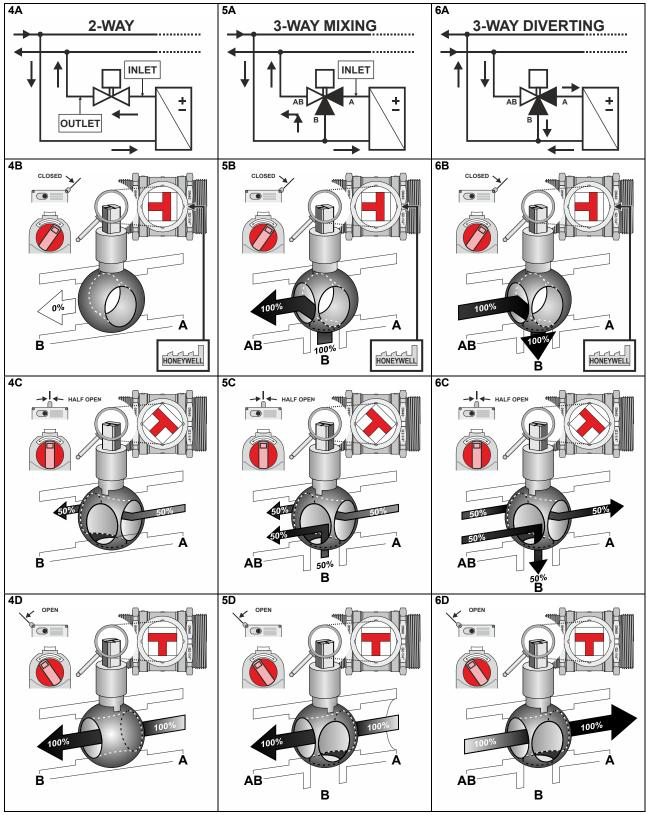
VBG2 and VBG3 Ext. Threaded Control Ball Valves

for Use with MVN (DN15-32) and M6061/M7061 (DN40-50) Rotary Actuators

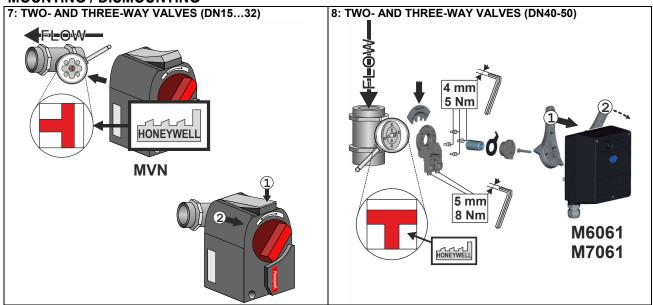
MOUNTING INSTRUCTIONS



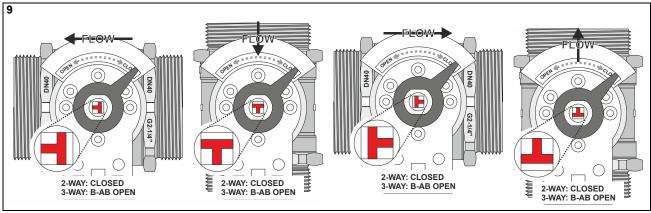
APPLICATIONS



MOUNTING / DISMOUNTING



LINKAGE POSITIONS FOR M6061/M7061



CONNECTION SET

connection	pipe size	DN	order number	connection set		description
internal thread	R 1/2"	15	AC-15TF-1			
	R 3/4"	20	AC-20TF			
	R 1"	25	AC-25TF			consisting of 1 union nut, 1 tailpiece, and 1 gasket
	R 1-1/4"	32	AC-32TF			
	R 1-1/2"	40	AC-40TF			
	R 2"	50	AC-50TF			

dimensio	order number			
	а	С	order Hulliber	
	G 1"	G 1/2"	AC-15TF-1	
1 1 1 1 1 1 1 1 1 1 1 1 1 1 1 1 1 1 1	G 1-1/4"	G 3/4"	AC-20TF	
1 1	G 1-1/2"	G 1"	AC-25TF	
g	G 2"	G 1-1/4"	AC-32TF	
ا لممممعهوا ا	G 2-1/4"	G 1-1/2"	AC-40TF	
	G 2-3/4"	G 2"	AC-50TF	

DISPOSAL OF VBG CONTROL BALL VALVES

OBSERVE LOCAL REQUIREMENTS ON PROPER WASTE RECYCLING / DISPOSAL!

- Dezincification-resistant brass body
- · Chrome-plated brass ball
- Teflon® seals with EPDM O-rings
- Noryl® flow control insert
- Stainless steel screws
- Aluminum DN 40/50 plate and adapter
- PA6.6 + 30% GF Plastic DN 40/50 scale
- PE Plastic bag for DN40/50 linkage parts

Honeywell

Manufactured for and on behalf of the Environmental and Combustion Controls Division of Honeywell Technologies Sàrl, Rolle, Z.A. La Pièce 16, Switzerland by its Authorized Representative:

Automation and Control Solutions

Honeywell GmbH Böblinger Strasse 17 71101 Schönaich, Germany Phone +49 (0) 7031 637 01 Fax +49 (0) 7031 637 740 http://ecc.emea.honeywell.com



Strandvejen 42 • Saksild • 8300 Odder 86 62 63 64 • <u>www.automatikcentret.dk</u> info@automatikcentret.dk