resideo Strainers

Braukmann FY69P

Grey cast iron Y-strainer

with flange connections

AutomatikCentret

Strandvejen 42 • Saksild • 8300 Odder 86 62 63 64 • <u>www.automatikcentret.dk</u> info@automatikcentret.dk

APPLICATION

FY69P strainers are used in commercial and industrial applications, as well as for central water supply systems within the limits of their specifications.

They protect systems against malfunction and corrosion damage resulting from the ingress of foreign bodies such as welding beads, sealing materials, metal cuttings and rust etc. This extends the life of the downstream system and prevents early failure.

SPECIAL FEATURES

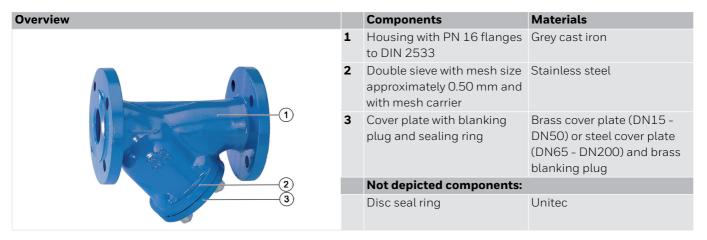
- LEAD FREE: Pb content of all materials less than 0.1 %
- Low flow resistance because of good dynamic flow design of body
- Powder-coated inside and outside Powder used is physiologically and toxicologically safe
- Stainless steel construction gives double sieve good corrosion resistance
- Large strainer mesh surface area provides high dirt acceptance capacity
- Sieve carrier ensures good sealing within housing
- Dirt particles or condensate in compressed air systems can be flushed out with blanking plug removed
- Easy removal of sieve for cleaning



TECHNICAL DATA

Media					
Medium:	Water, oil, compressed air and other non-aggressive mediums				
Connections/Sizes					
Connection sizes:	DN15 - DN200				
Pressure values					
Max. operating pressure:	16 bar for water, oil and compressed air				
Operating temperatures					
Max. operating temperature medium:	85 °C				
Specifications					
Installation position:	In horizontal or vertical pipework with blanking plug downwards				

CONSTRUCTION



METHOD OF OPERATION

The medium flows in the direction of the arrow through the FY69P and passes through the large surface double sieve from inside to outside. Dirt particles are trapped and collected by the double sieve. Accumulated dirt particles can then easily be removed during programmed cleaning of the strainer.

In addition, if a service valve is fitted instead of the blanking plug, collected dirt and/or condensate in compressed air systems can be flushed out without difficulty.

TRANSPORTATION AND STORAGE

Keep parts in their original packaging and unpack them shortly before use.

The following parameters apply during transportation and storage:

Parameter	Value
Environment:	clean, dry and dust free
Min. ambient temperature:	5°C
Max. ambient temperature:	55 °C
Min. ambient relative humidity:	25 % *
Max. ambient relative	85 % *
humidity:	

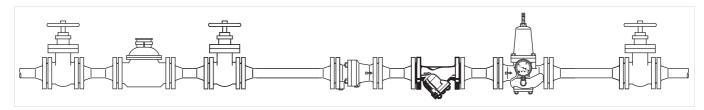
^{*}non condensing

INSTALLATION GUIDELINES

Setup requirements

- If possible install in horizontal pipework with blanking plug downwards
 - This position ensures optimum cleaning efficiency
 - Where installed in rising pipework dirt particles will not collect in strainer
- Install shut-off valves
 - Enables fast cleaning of the strainer
- Ensure good access
 - So that the sieve can be easily removed
 - Simplified maintenance and cleaning

Installation Example

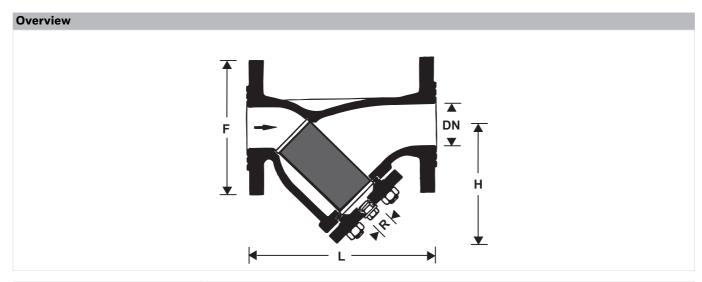


TECHNICAL CHARACTERISTICS

kvs-Values

Connection sizes:	15	20	25	32	40	50	65	80	100	125	150	200
Zeta-value:	3.4	3.5	2.9	2.1	3.6	2.7	2.5	2.9	4.4	4.4	5.7	-
k_{vs} -value (m^3/h):	4.9	8.5	14.6	22.3	33.5	61	107	151	190	297	378	-

DIMENSIONS



Parameter		Values											
Nominal sizes:	DN	15	20	25	32	40	50	65	80	100	125	150	200
Weight:	kg	2.0	2.6	3.8	6.3	7.4	10.4	15	22	30	45	66	144
Dimensions:	L	130	150	160	180	200	230	290	310	350	400	480	600
	Н	64	83	90	108	120	143	179	203	222	267	320	382
	R	3/8"	3/8"	3/8"	3/8"	3/8"	3/8"	1/2"	1/2"	1"	1"	1"	1"
	F	95	105	115	140	150	165	185	200	220	230	285	340

Note: All dimensions in mm unless stated otherwise.

ORDERING INFORMATION

The following tables contain all the information you need to make an order of an item of your choice. When ordering, please always state the type, the ordering or the part number.

Options

The strainers are available in the following sizes: DN15 - DN200.

- standard
- not available

		FY69PA	FY69PZA
Connection type:	with double sieve, mesh size approx. 0.50 mm	•	-
	with double sieve, mesh size approx. 1.00 mm*	-	•

* for DN50, DN65, DN80 only

Note: ... = space holder for connection size

Note: Ordering number example for DN50 and type A valve: FY69P-50A

Spare Parts

FY69P Strainers

Overview		Description	Dimension	Part No.		
	1	Replacement sieve mesh size 0.50 mm				
			DN15	ES69Y-15		
			DN20	ES69Y-20		
			DN25	ES69Y-25		
			DN32	ES69Y-32		
			DN40	ES69Y-40		
			DN50	ES69Y-50		
			DN65	ES69Y-65		
			DN80	ES69Y-80		
			DN100	ES69Y-100		
0			DN125	ES69Y-125		
			DN200	ES69Y-200		
		Replacement sieve mes	h size 1.00 mm	1		
			DN50	ES69Y-50Z		
			DN65	ES69Y-65Z		
(2)			DN80	ES69Y-80Z		
	2	Cover plate seal				
			DN15	5782400		
			DN20	5782500		
			DN25	5782600		
			DN32	5782700		
			DN40	5782800		
			DN50	5782900		
			DN65	5783000		
			DN80	5783100		
			DN100	5783200		
			DN125	5783300		
			DN150	5783400		
			DN200	5783500		
	3	Blanking plug seal ring				
			DN15	5783600		
			DN20	5783600		
			DN25	5783600		
			DN32	5783600		
			DN40	5783600		
			DN50	5783600		
			DN65	5782400		
			DN80	5782400		
			DN100	5018000		
			DN125	5018000		
			DN150	5018000		
			DN200	5018000		



Manufactured for and on behalf of Pittway Sàrl, Z.A., La Pièce 4, 1180 Rolle, Switzerland For more information
homecomfort.resideo.com/europe

Ademco 1 GmbH, Hardhofweg 40, 74821 MOSBACH, GERMANY

Phone: +49 6261 810 Fax: +49 6261 81309





Strandvejen 42 • Saksild • 8300 Odder 86 62 63 64 • www.automatikcentret.dk info@automatikcentret.dk